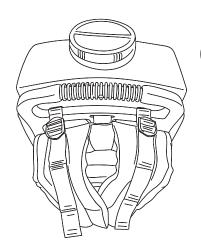
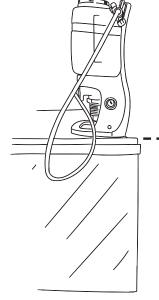
BERTHOUD®

Forward together

Knapsack - How to guide

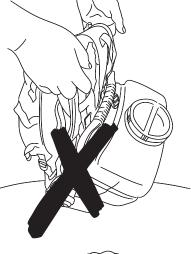


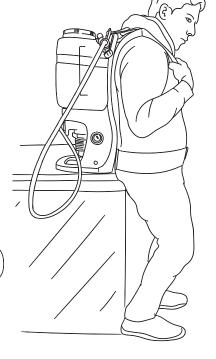
Make sure all fastenings are secure and in the right place.



Place knapsack on to a level surface so the knapsack is in line with your waist.

DO NOT lift the knapsack up from the straps as this can damage and break them!





Align
yourself
with the
knapsack
and put
straps
over your
shoulders.

Pull forward to tighten straps and apply fastenings around the waist, you are ready to go!

